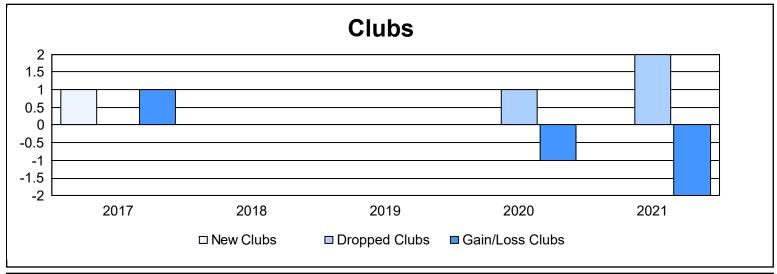
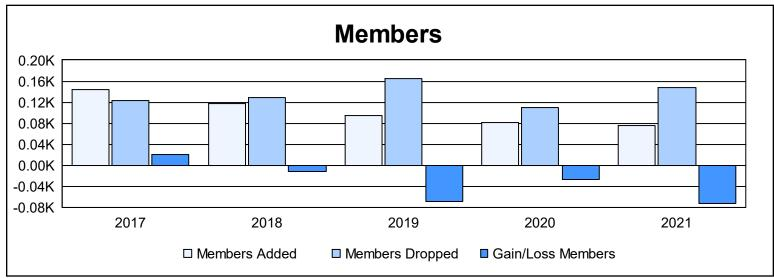
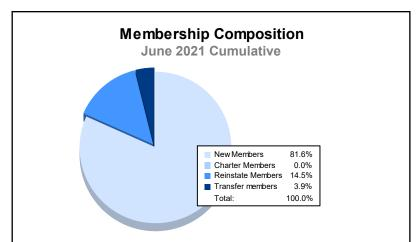
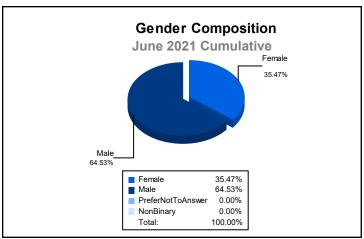
District 6 NE As of June 2021 Cumulative

Year	New Clubs	Dropped Clubs	Gain/ Loss Clubs	New Members	Charter Members	Reinstate Members	Transfer Members	Total Member Added	Total Members Dropped	Gain/ Loss Members
2016-2017	1	0	1	105	21	5	12	143	123	20
2017-2018	0	0	0	100	0	14	3	117	128	-11
2018-2019	0	0	0	80	1	14	0	95	164	-69
2019-2020	0	1	-1	75	0	5	2	82	110	-28
2020-2021	0	2	-2	62	0	11	3	76	148	-72
Average	0	1	0	84	4	10	4	103	135	-32









MBR0065 Page 2 of 2 9/7/2021 2:59:38AM